

#### PACKAGES LIMITED

Email: info@packages.com.pk Website: www.packages.com.pk

SEC/80/PKGS

22 May 2023

The General Manager
Pakistan Stock Exchange Limited
Stock Exchange Building
Stock Exchange Road
Karachi

Dear Sir

Subject: **CORPORATE BRIEFING SESSION** 

This is to inform you that the Corporate Briefing Session (CBS) of Packages Limited is scheduled to be held at 09:45 am on Monday, 29 May 2023 at the Institute of Chartered Accountants of Pakistan, Chartered Accountants Avenue, Block 8, Clifton, Karachi and via Zoom to brief the investors and analysts about the Company's current financial performance and outlook. The flyer for the CBS along with ancillary details is attached herewith.

As per the requirements of PSX Notice No. PSX/N-1160 dated November 18, 2022, please also find attached herewith presentation for the captioned CBS, which has also been uploaded on the Company's website.

We would appreciate your assistance in communicating this information to members of the Exchange.

Yours sincerely

For Packages Limited

Iqra Sajjad
Company Secretary

PACKAGES FOR EVERY PURPOSE

Head Office, Sales Office & Works: SHAHRAH-E-ROOMI, P.O. AMER SIDHU, LAHORE - 54760, PAKISTAN PH: 35811541-46, 35811191-94 CABLE: PACKAGES LAHORE FAX: (042) 35811195

Registered Office & Regional Sales Office :

4TH FLOOR, THE FORUM, SUITE # 416-422, G-20, BLOCK 9, KHAYABAN-E-JAMI, CLIFTON, KARACHI-75600, PAKISTAN. PH: 35874047-49, 35378650-51, 35831618, 35833011 FAX: (021) 35860251



#### **PACKAGES LIMITED**

Email: info@packages.com.pk Website: www.packages.com.pk

#### **Corporate Briefing Session**



#### **Packages Limited (PKGS)**

You are cordially invited to the Corporate Briefing Session of Packages Limited wherein the Company's senior management will discuss the Company's financial performance and outlook.

The details are as under:

#### FOR IN-PERSON ATTENDANCE:

Date and Day:

29 May 2023, Monday

Venue:

Auditorium, The Institute of Chartered Accountants of Pakistan

Chartered Accountants Avenue, Block 8, Clifton, Karachi

Time:

09:45 a.m.

Presentation to be followed by a Q&A session.

#### FOR VIRTUAL ATTENDANCE:

Those who wish to attend virtually may register by sending in their Name, Folio Number, E-mail Address and Cell Phone Number (for analysts, please also include the Name of the Institution being represented) via email at <u>shares.desk@packages.com.pk</u> with subject line "Registration for Packages Limited Corporate Briefing Session 2023".

The login credentials to join the session virtually will be shared with the shareholders and analysts from whom emails containing all the required particulars are received at the given email address before 3:00 P.M. on May 26, 2023.

For coordination, please contact Corporate Secretarial Department

Packages Limited

shares.desk@packages.com.pk

PABX: 021-35875047-9

Ext: 233 & 237

PACKAGES FOR EVERY PURPOSE

Head Office, Sales Office & Works:
SHAHRAH-E-ROOMI, P.O. AMER SIDHU, LAHORE - 54760, PAKISTAN PH : 35811541-46, 35811191-94 CABLE : PACKAGES LAHORE FAX : (042) 35811195

Registered Office & Regional Sales Office :

4TH FLOOR, THE FORUM, SUITE # 416-422, G-20, BLOCK 9, KHAYABAN-E-JAMI, CLIFTON, KARACHI-75600, PAKISTAN. PH: 35874047-49, 35378650-51, 35831618, 35833011 FAX: (021) 35860251



## PACKAGES LIMITED

#### **CORPORATE BRIEFING SESSION**

May 29, 2023





























## Agenda

Presentation by the Management

Q&A Session





















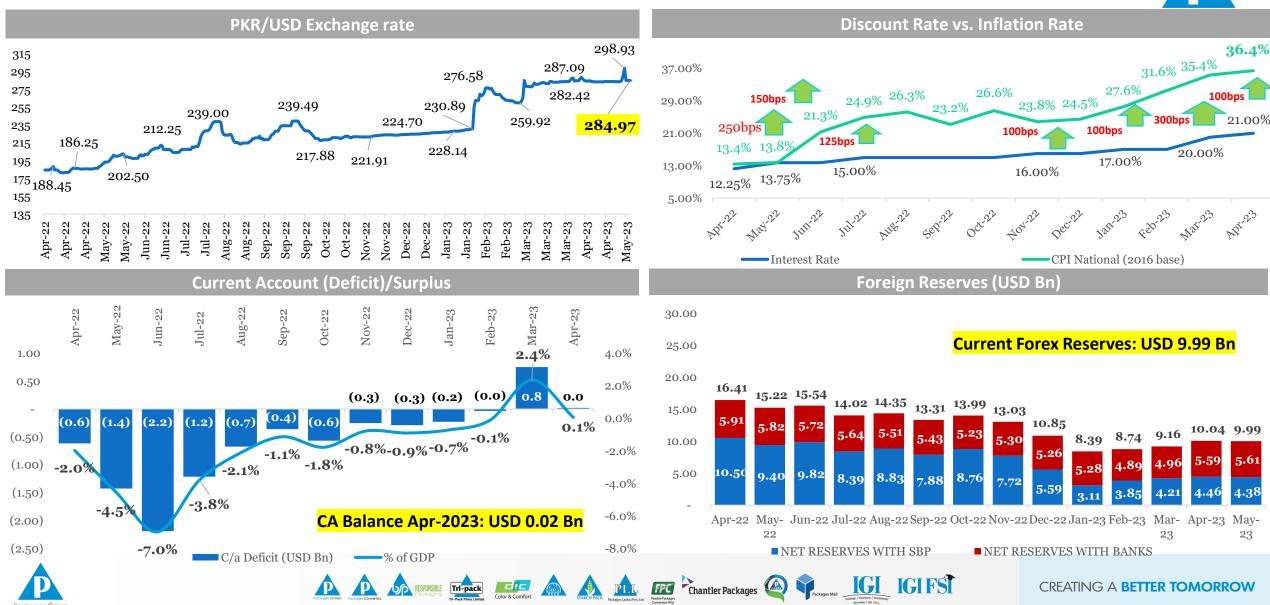






#### **Macro-economic Indicators of Pakistan**







## **Group Structure**





















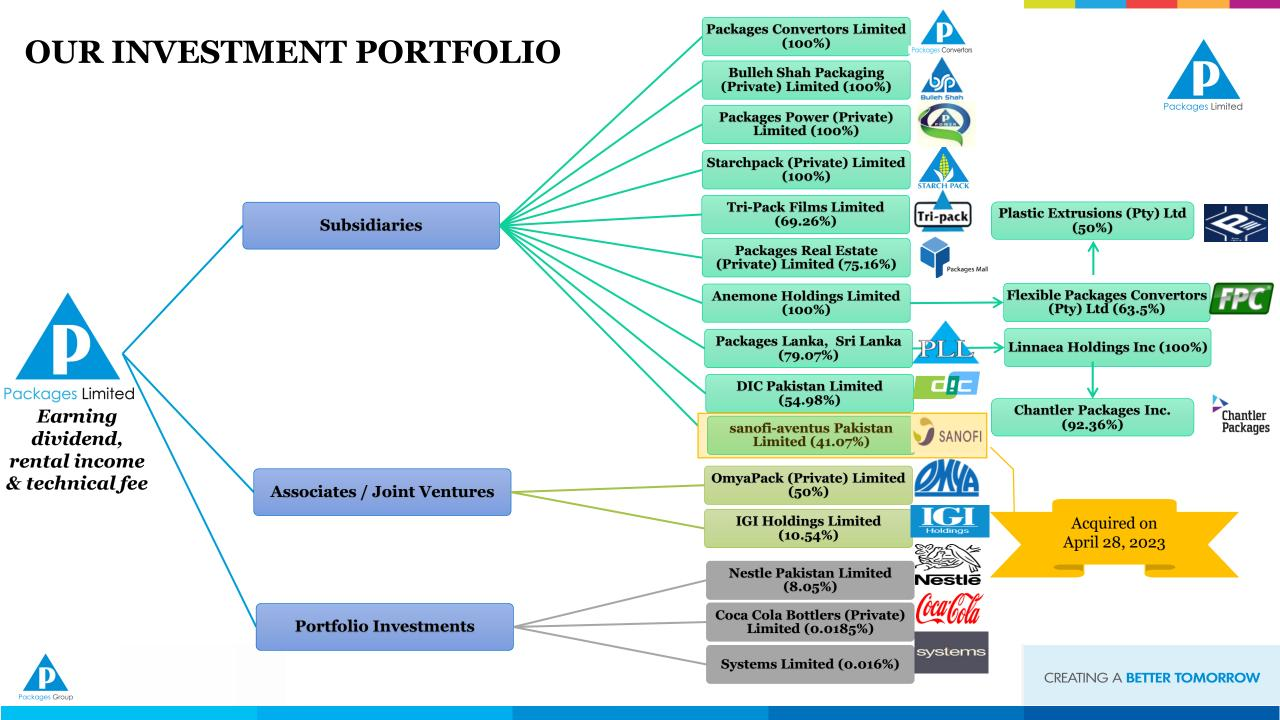












## The product portfolio of the Group


























































































## **Packages Limited** Stand-Alone Financials for the YE 2022



























# **Company-wide Results**



	Note	2022	2021
		(Rupees in thousand)	
Dividend income Rental income	25 26	4,862,333 487,448	4,195,733 423,569
Operating revenue		5,349,781	4,619,302
Administrative expenses Net impairment (loss)/gain on financial assets Other expenses Other income Operating profit	27 21.4 28 29	(683,942) (188,314) (734,175) 1,097,155 4,840,505	(531,258) 7,062 (60,169) 846,156 4,881,093
Finance costs Profit before taxation	30	(663,730) 4,176,775	(217,074) 4,664,019
Taxation	31	(309,017)	(541,894)
Profit for the year		3,867,758	4,122,125
Earnings per share		(Rupees)	
- Basic - Diluted	38.1 38.2	43.27 41.24	46.12 43.84





















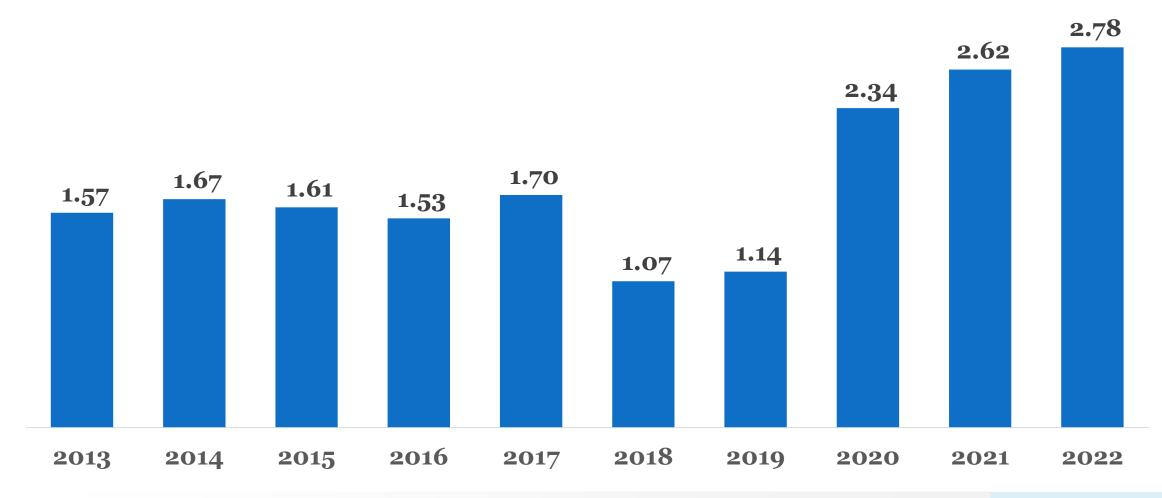






#### **Current Ratio Trend**





















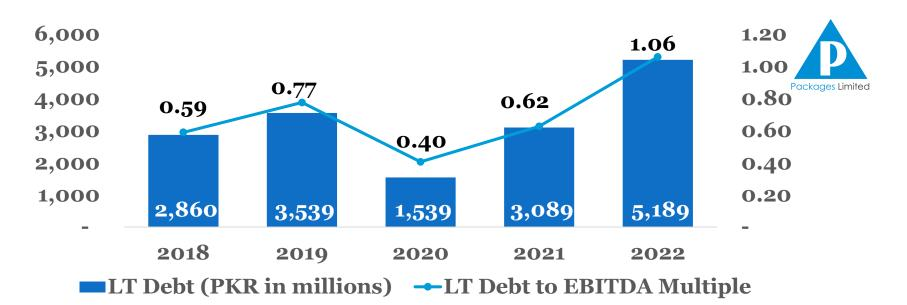




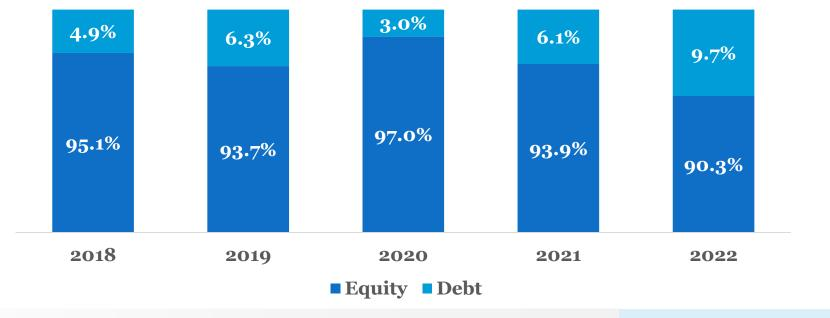








## **Debt to Equity %**



























## **Packages Limited Consolidated Financials for FY 2022**





























### **Consolidated Financial Statements**



	Note	(Rupees in	thousand)
Revenue Cost of sales and services Gross profit	36 37	121,893,589 (96,546,304) 25,347,285	80,322,297 (63,612,824) 16,709,473
Administrative expenses Distribution and marketing costs Net impairment (loss)/gain on financial assets Other expenses Other income Investment income Share of net profit of associates and joint ventures accounted for using equity method Operating profit	38 39 40 41 42	(3,968,767) (4,648,181) (184,287) (3,420,479) 4,586,833 1,204,252 251,656 19,168,312	(2,866,502) (2,913,840) 75,038 (1,277,554) 857,204 934,592 677,339 12,195,750
Finance cost Profit before taxation	43	(7,258,173) 11,910,139	<u>(2,588,800)</u> <u>9,606,950</u>
Taxation	44	(4,930,310)	(2,456,799)
Profit for the year		6,979,829	7,150,151
Profit is attributable to: Equity holders of the Parent Company Non-controlling interests  Earnings per share attributable to equity holders of the Parent Company during the year		6,925,585 54,244 6,979,829	6,856,129 294,022 7,150,151
- Basic - Diluted	51.1 51.2	77.49 72.12	76.71 71.41



























2022





## **Packages Limited** Financial results Q1-2023





























## Company-wide Results (Q1 2023)



		March 31, 2023	March 31, 2022	
	Note	Un-audited (Rupees in	Un-audited n thousand)	
Dividend income Rental income	10	1,088,346 128,284	875,717 110,925	
Operating revenue		1,216,630	986,642	
Administrative expenses  Net reversal of impairment on financial assets  Other expenses  Other incomes		(189,238) (12) (5,371) 51,678	(160,901) (1,771) (769) 43,038	
Operating profit		1,073,687	866,239	
Finance cost		(197,911)	(152,667)	
Profit before taxation		875,776	713,572	
Taxation		(75,000)	(31,000)	
Profit for the period		800,776	682,572	
Earnings per share	11			
Basic	Rupees	8.96	7.64	
Diluted	Rupees	8.58	7.28	

























Three-month period ended

## Consolidated Financial Statements (Q1 2023)



			Three-month period ended	
		_	March 31,	March 31,
			2023	2022
		Note	(Rupees in the	nousand)
Revenue		12	38,768,447	26,915,391
Cost of sales and services		_	(29,006,093)	(21,231,585
Gross profit			9,762,354	5,683,806
Administrative expenses			(1,115,144)	(810,668
Distribution and marketing co	osts		(1,349,520)	(1,049,750
Net impairment losses on fina	ancials assets		(30,514)	(15,249
Other expenses			(1,936,844)	(341,020
Other income			173,706	158,454
Share of net profit of associate accounted for using equity			30,999	36,388
Operating profit		_	5,535,037	3,661,961
Finance costs			(2,812,737)	(1,060,663
Gains and losses relating to bu	usiness combination	_	-	1,993,637
Profit before taxation			2,722,300	4,594,935
Taxation			(1,339,947)	(751,902
Profit for the period		-	1,382,353	3,843,033
Profit attributable to:				
Equity holders of the Pare	nt Company		1,362,957	3,670,170
Non-controlling interests		_	19,396	172,863
		=	1,382,353	3,843,033
Earnings per share attrib	utable to equity holders			
_	oany during the period	13		
Basic	Rupees		15.25	41.06
Diluted	Rupees		14.23	37.90































# **Corporate Announcements**





























### Completion of acquisition of substantial shareholding in Sanofi-Aventis Pakistan



This is in continuation of our earlier letters bearing reference numbers Sec/56/PKGS dated April 28, 2022 and SEC/169/2021 dated December 20, 2021 regarding the proposed acquisition of the entire 52.87% shareholding held by Sanofi Foreign Participations B.V (Seller) in Sanofi-Aventis Pakistan Limited (Sanofi Pakistan) from Sanofi Foreign Participations B.V by an Investor Consortium (Transaction). The Investor Consortium comprised of Packages Limited (Company), IGI Investments (Private) Limited and affiliates of Arshad Ali Gohar Group. The Investor Consortium is led by the Company.

We would like to inform that the Transaction has been executed today i.e. on April 28, 2023 upon completion of all contractual conditions and compliance with applicable corporate and regulatory requirements including a mandatory tender offer under the provisions of the Securities Act, 2015 and the Listed Companies (Substantial Acquisitions of Voting Shares and Takeovers) Regulations, 2017 (Takeover Laws). Under the terms of the Transaction, the Company has acquired 35% equity stake in Sanofi Pakistan at a negotiated purchase price of Rs. 940 per share amounting to Rs. 3,173.13 million (excluding transaction costs) in accordance with the terms of the Share Purchase Agreement. The remaining shareholding i.e. 17.87% has been taken up by other members of the Investor Consortium on similar terms in accordance with the Share Purchase Agreement. In addition, the Company also acquired 6.07% shareholding in Sanofi Pakistan at such price and subject to such terms and conditions as were applicable under the mandatory tender offer in accordance with the applicable Takeover Laws, which was concluded in September 2022 by Arif Habib Limited, Manager to the Offer and communicated via letter bearing reference number SEC/107/PKGS dated September 02, 2022. Following completion of the Transaction, the Company now holds approx. 41.07% of the issued ordinary share capital of Sanofi Pakistan.

Sanofi-Aventis Pakistan Limited is a public limited company, listed on the Pakistan Stock Exchange and is principally engaged in the manufacturing and selling of pharmaceutical, consumer healthcare products and vaccines.

























### Incorporation of a wholly owned foreign subsidiary in the United Arab Emirates (UAE)



This is in continuation of our earlier letter bearing reference number Sec/56/PKGS dated April 28, 2022 wherein we informed that the Board of Directors of Packages Limited (the Company) in a meeting held on April 27, 2022 accorded its approval for incorporation of a wholly owned foreign subsidiary in the UAE, subject to all applicable regulatory approvals.

We are pleased to inform you that the subsidiary has been incorporated under Dubai Integrated Economic Zones Authority Implementing Regulations, 2022 and registered with Dubai Integrated Economic Zones Authority under the name *Packages Trading FZCO*. The subsidiary will be primarily engaged in commercial trading with import, export, distribution and warehousing as its ancillary activities.

Pursuant to the requirements of the Securities Act, 2015, the Company has duly caused this form/statement to be signed on its behalf by the undersigned hereunto duly authorized.



























## Review of investment book of Packages Limited























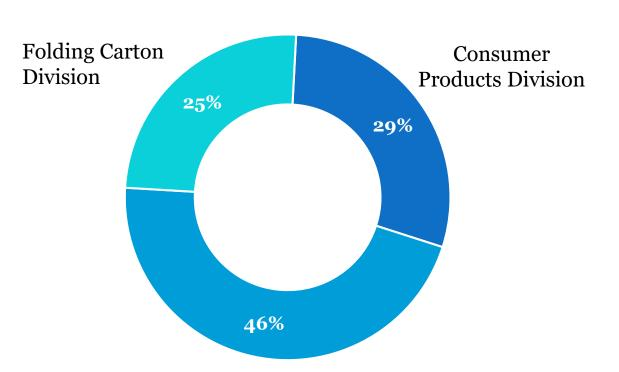




## **Packages Convertors Limited** Snapshot 2022 (PKR)



#### **BU WISE Sales**



Flexible Packaging Division



NET SALES (22 Vs 21) **Rs 42B Vs Rs 30B** 39%

EBT (22 Vs 21) Rs 2.6B Vs Rs 2.6B



























### **Bulleh Shah Packaging (Private) Limited** Snapshot 2022 (PKR)



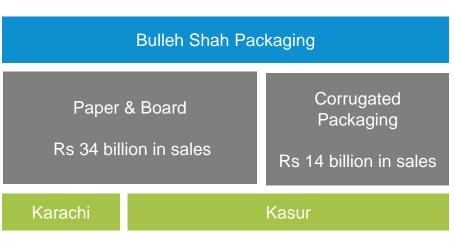


100% Subsidiary



NET SALES (22 Vs 21) **Rs 48B Vs Rs 37B** 30% 1

EBT (22 Vs 21) Rs 5.5B Vs Rs 4.4B 25% 1





























## **DIC Pakistan Limited** Snapshot 2022 (PKR)





55% Joint Venture **DIC GLOBAL** 

NET SALES (22 Vs 21) Rs 9.4B Vs Rs 6.7B

40% 1

EBT (22 Vs 21) Rs 1,070M Vs Rs 950M

13% |

#### **OUR PRODUCTS**

**ROTOGRAVURE INKS** 

**FLEXOGRAPHIC INKS** 





SHEET FED OFFSET INKS































### **Packages Real Estate (Private) Limited** Snapshot 2022 (PKR)





**75.16%** Subsidiary

Revenue (22 Vs 21) Rs 4.6B Vs Rs 3.2B 39% 1

EBT (22 Vs 21) Rs 592M Vs Rs 454M 31%





Inaugurated 2017

Area 1.3M sqft

>200 Shops



























## **Tri-Pack Films Limited** Snapshot 2022 (PKR)





69.26% Subsidiary

NET SALES (22 Vs 21) Rs 24B Vs Rs 19B 26% †

EBT (22 Vs 21) Rs 1.4B Vs Rs 1.4B

#### **OUR PRODUCTS**



- Transparent Lamination Grade
- Metallizable Heat Sealable
- Metallized Heat Sealable
- White Opaque Heat Sealable
- Transparent Barrier Film



- Plain Film
- Composite
- Cigarette Grade
- Pearlized
- Metalized





























### **OmyaPack (Private) Limited** Snapshot 2022 (PKR)



50% Joint Venture **OMYA SWITZERLAND** 



Revenue (22 Vs 21) Rs 1,106M Vs Rs 820M 35%

EBT (22 Vs 21) Rs 131M Vs Rs 141M -7.2%

#### **OUR PRODUCTS**



Calcium Carbonate Dry Process Wet Process





























# **Foreign Subsidiaries**





























## Packages Lanka-Sri Lanka Snapshot 2022 (SLR)





79.09% Subsidiary

NET SALES (22 Vs 21) LKR 5B Vs LKR 2.5B

2.0 times **†** 

EBT (22 Vs 21) **LKR 849M VS LKR 108 M 7.9** times

#### **OUR HARDWARE & PRODUCTS**





- Coex Extrusion
- Roto graphic Printing
- Lamination
- Slitting & Bag Making
- Tea Bags
- Biscuits & Snacks
- Confectionary
- Detergents
- Dairy































### Flexible Packages Convertors – South Africa Snapshot 2022 (ZAR)





63.5% Subsidiary

#### **OUR HARDWARE & PRODUCTS**





NET SALES (22 Vs 21) **ZAR 545M Vs ZAR 698M** 

-22%

EBT (22 Vs 21) ZAR (78)M Vs ZAR (28)M

2.7 times

- 6 Coex extrusion machines
- 2 Monolayer extrusion
- 2 printing machines upto 10 colors
- 1 printing machines upto 8 colors

- Shrink Film
- Bread Bags
- Refuse Bags
- Sugar Film
- Milk Film





























### Flexible Packages Convertors – South Africa **Update on operations**



As at December 31, 2022, Packages Limited recorded impairment loss on investment in FPC of Rs. 687.121 million based on its deteriorating financial performance. As disclosed in note 19.1.1:

19.1.1 Flexible Packages Convertors (Proprietary) Limited ('FPCPL'), a subsidiary of Anemone Holdings Limited ('AHL') based in South Africa, has experienced deteriorating financial performance, and is suffering operating losses contrary to previous budgets and forecasts. Resultantly, the Company carried out an estimate of the recoverable amount of the investment.

The recoverable amount of investment in Anemone Holdings Limited has been determined based on 'fair value less costs of disposal' being higher than the 'value in use'. The 'fair value less costs of disposal' has been worked out using income approach. As the recoverable amount of the investment worked out is lower than its carrying value, therefore, an impairment loss of Rs 687.121 million has been recognized in these unconsolidated financial statements.

A Business Restructuring Process has been initiated as per the South African Law hence the Company is undergoing a restructuring process in order to assess its profitability prospects and viability of operations





























# **Questions & Answers**



























# Thank you

www.packages.com.pk



























